

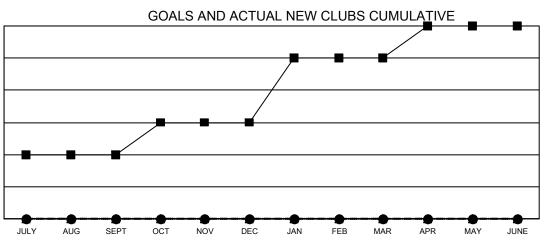
GAT MONTHLY MEMBERSHIP PROGRESS REPORT

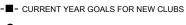
Multiple District 17

Results as of: 8/31/2022

LOCATION: KANSAS

Clubs				Members				
	RESULTS FOR	R 2022-2023		RESULTS FOR 2022-2023				
QUARTER	NEW CLUB GOAL	NEW CLUBS	DROPPED CLUBS	QUARTER	MEMBER GROWTH NET GOAL	MEMBER GROWTH ACTUAL	DROPPED MEMBERS ACTUAL (including transfers)	
JULY/AUG/SEPT	2	0	3	JULY/AUG/SE	PT 78	52	67	
OCT/NOV/DEC	1	0	0	OCT/NOV/DE	C 78	0	0	
JAN/FEB/MAR	2	0	0	JAN/FEB/MAF	88	0	0	
APR/MAY/JUNE	1	0	0	APR/MAY/JUN	NE 78	0	0	

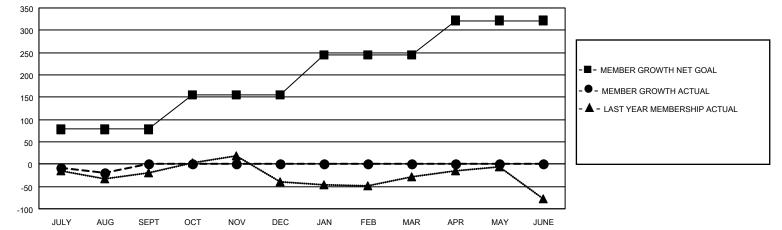




CURRENT YEAR ACTUAL NEW CLUBS

▲ - LAST YEAR ACTUAL NEW CLUBS

GOALS AND ACTUAL MEMBERS CUMULATIVE



DROPPED CLUBS: 3		26 CLUBS OF 214 ADDED 1 OR	GENDER DISTRIBUTION	
		MORE NEW MEMBERS	MALE	2,813 (67.25%)
			FEMALE	1,369 (32.73%)
DROPPED MEMBERS			NON BINARY	0 (0.00%)
DECEASED	12		PREFER NOT TO ANSWER	1 (0.02%)
CLUB CANCELLED OTHER	0 55	CLICK HERE FOR CUMULATIVE	TOTAL FAMILY UNIT MEMBERS	945
TOTAL	67	MEMBERSHIP DATA	FAMILY MEMBERS PAYING HAL DUES	F 481